

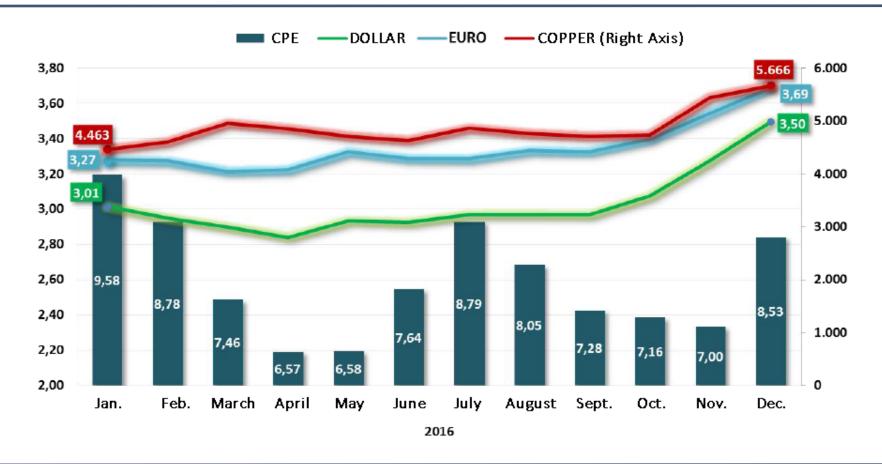
#### **2016 Highlights**

- Prime Minister Change
- Brexit United Kingdom Leaves EU
- Trump New President of the US
- Coup Attempt Failed
- State of Emergency Remains
- Markets risky, bankruptcies increase
- · Foreign Currency Rise Over TL
- Increases in Copper (LME) prices
- Exports Fall (-2,4%)
- Terror Threat Remains
- Rivals Financially Troubled



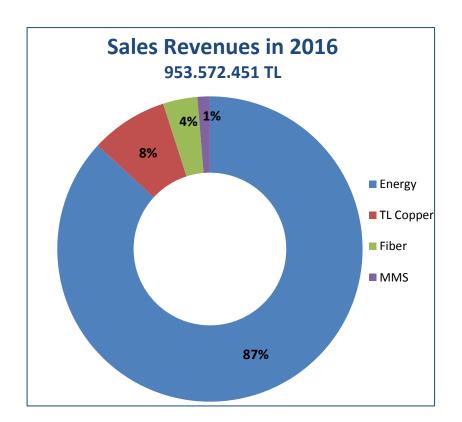


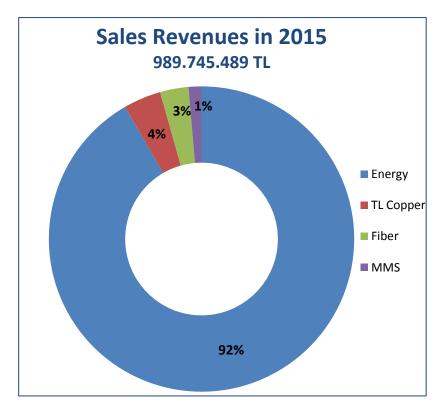
#### **Macroeconomics**





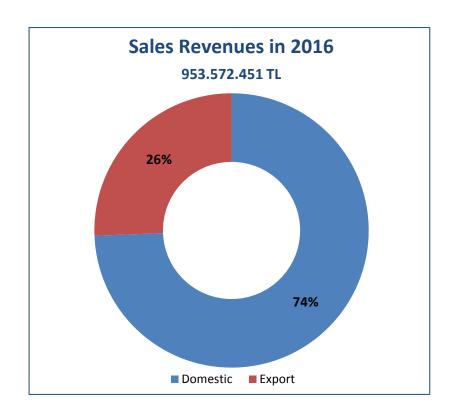
## **Sales Revenues by Sector**

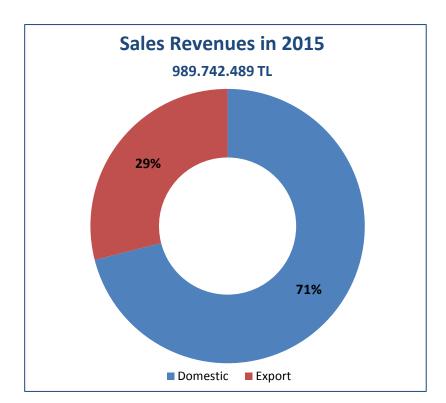






## **Sales Revenues by Distribution Channel**







#### **CPR – Construction Products Regulations**

#### **CPR Turkey 2016 Action Plan**

- Bulletins
- Seminars (WIN, ETMD, TSE, ÇVŞB)
- Webinars
- Virtual Trade Fairs
- Certification (NHXMH)
- 200+ CPR tests
- Road Show (129 locations)
  - ✓ 21 cities
  - √ 26 vendors
  - √ 103 sub-vendors and other companies





## **Trade Fairs and Factory Tours...**

#### **Trade Fairs**

- EBO (Ankara)
- EIF (Ankara)
- EURASIA (Istanbul)
- INTERSOLAR (Almanya)
- SOLAREX (Istanbul)
- SANAL FUAR Voltimum
- TÜMKAF (Istanbul)

#### **Factory Tours**

- Ankara ETO
- ITU Electrical Engineering
- YTU Electrical Engineering
- Kıraç Electrics
- Turkish Telekom
- Focabex
- Baku Telekom
- FGC Cameroon





#### **R&D** Center

The first and only Ministry-approvedR&D Center of the industry

The only TÜRKAK-accredited privatesector laboratory in Turkey for fireresistant product tests

> 6 R&D units on a total area of 5000 m<sup>2</sup>

> Specialized and professional staff

 Increasing our capacity and skills through our cooperations with Universities and Tübitak







- Kayseri OIZ(51 MW)
- Konya (27 MW)
- Adana (16 MW)
- Aksaray (12 MW)
- Niğde (12 MW)
- Eskişehir (10 MW)
- Kırşehir (10 MW)





## New projects are using Prysmian Group cables:

- Osmangazi Bridge
- Yavuz Sultan Selim Bridge
- Çanakkale II Submarine Project
- Eurasian Tunnel
- Vodafone Arena
- Şenol Güneş Stadium
- Istanbul's New Airport
- Ilgaz July 15 Freedom Tunnel



# Çanakkale II Submarine Cable Project Completed!

Power & Voltage 2000MW, 380KV AC

Route Length;

Sea 4,00kmLand 0,75km

Cable Length (2nd phase)

Sea 27,8km,
Land 5,35km
Max. depth 80m

- > HV AC Cable Cross Section
- Submarine Cable 1600mm2
- Land Cable 2000mm2

Cable Type
Contractual Price
Final Acceptance
XLPE, Cu
66,7m€
2017





# Çanakkale II Submarine Cable Project Completed!

Power & Voltage 2000MW, 380KV AC

Route length;

Sea 4,35kmLand 0,25km

Cable Length (2nd phase)

Sea 24,6km
Land 1,5km
Max. depth 90m

- > HV AC Cable Cross Section
- **Submarine Cable** 1600mm2
- Land Cable 2000mm2

Cable Type
Contractual Price
Invoiced
XLPE, Cu
63,6m€
58,4m€

> Completion Haziran 2017





#### **2016 Overview**

	January 1-	April 1-	July 1-	October 1 -	
	March 31	June 30	September 30	December 31	
	2016	2016	2016	2016	
Revenues	235.453.521	270.944.688	177.437.130	269.737.112	
Cost of Sales (-)	(202.844.217)	(241.284.170)	(152.214.999)	(236.066.595)	
GROSS PROFITS	32.609.304	29.660.518	25.222.131	33.670.517	
General Management Expenses (-)	(8.320.743)	(8.758.792)	(8.271.021)	(8.449.463)	
Marketing Expenses (-)	(14.103.543)	(8.036.063)	(15.608.758)	(11.892.232)	
Res.&Dev. Expenses (-)	(579.228)	(589.695)	(518.934)	(554.640)	
Net Other Income/Expenses on Operations	(1.824.587)	(1.448.552)	(4.554.405)	(3.397.370)	
Real Operating Profits	7.781.203	10.827.416	(3.730.987)	9.376.812	
Revenues from Investment Operations	-	-	-	403.060	
Financing Revenues/Expenses	232.803	50.973	204.860	265.523	
Profit Before Tax	8.014.006	10.878.389	(3.526.127)	10.045.395	
Tax Expenses	(1.462.051)	(2.100.892)	(87.936)	(1.524.834)	
Period's Profit	6.551.955	8.777.497	(3.614.063)	8.520.561	

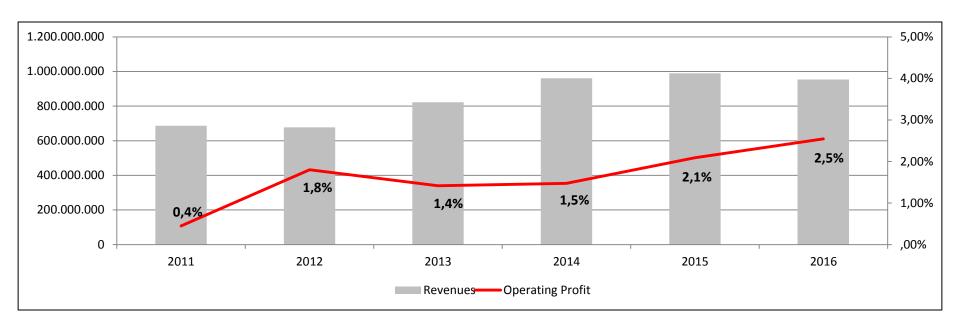


#### **2016 Overview**

	January 1- December 31 2016	January 1- December 31 2015	October 1- December 31 2016	October 1- December 31 2015
Revenues	953.572.451	989.742.489	269.737.112	267.710.712
Cost of Sales (-)	(832.409.981)	(868.110.328)	(236.066.595)	(225.009.117)
GROSS PROFITS	121.162.470	121.632.161	33.670.517	42.701.595
General Management Expenses (-)	(33.800.019)	(33.586.919)	(8.449.463)	(9.127.146)
Marketing Expenses (-)	(49.640.596)	(47.542.000)	(11.892.232)	(9.839.629)
Res.&Dev. Expenses (-)	(2.242.497)	(1.967.910)	(554.640)	(536.217)
Net Other Income/Expenses on Operations	(11.224.914)	(17.858.614)	(3.397.370)	(19.420.691)
Real Operating Profits	24.254.445	20.676.718	9.376.812	3.777.912
Revenues from Investment Operations	403.060	286.855	403.060	155.172
Financing Revenues/Expenses	754.159	(928.467)	265.523	(65.563)
Profit Before Tax	25.411.663	20.035.106	10.045.395	3.867.521
Tax Expenses	(5.175.713)	(6.202.094)	(1.524.834)	(761.968)
Period's Profit	20.235.950	13.833.012	8.520.561	3.105.553



#### **Sales Revenues & Operating Profit (2011-2016)**





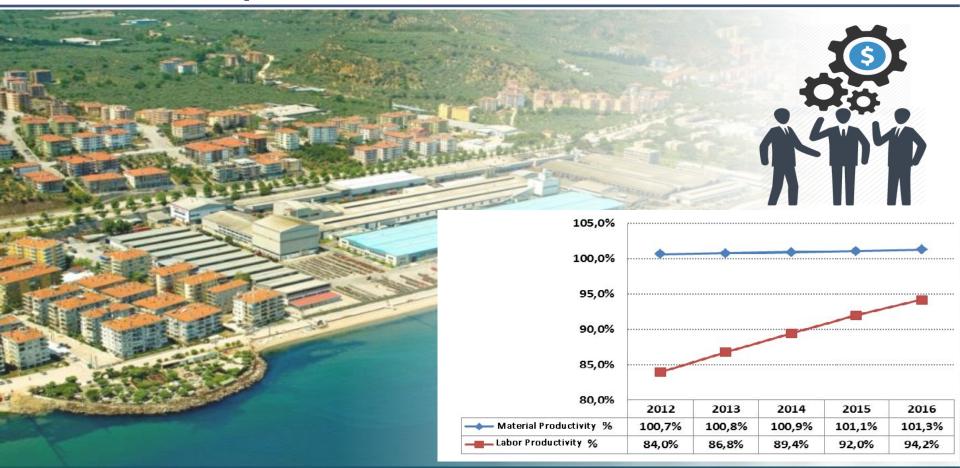
## **Key Financial Indicators**

	2011	2012	2013	2014	2015	2016
Revenues	686.690.260	677.424.555	822.448.217	961.448.858	989.742.489	953.572.451
Gross Profit	71.325.578	85.270.709	88.161.448	107.402.560	121.632.161	121.162.470
Real Operating Profit	3.073.577	12.201.465	11.636.920	14.169.248	20.676.718	24.254.444
Profit Before Tax	3.073.577	12.201.465	11.636.920	14.321.874	20.035.106	25.411.663
Period's Profit/(Loss)	3.530.373	7.703.583	9.145.892	11.810.474	13.833.012	20.235.950

Margins	2011	2012	2013	2014	2015	2016
Gross Profit %	10,4%	12,6%	10,7%	11,2%	12,3%	12,7%
Real Operating Profit %	0,4%	1,8%	1,4%	1,5%	2,1%	2,5%
Profit Before Tax %	0,4%	1,8%	1,4%	1,5%	2,0%	2,7%
Period's Profit %	0,5%	1,1%	1,1%	1,2%	1,4%	2,1%



## **2017 Productivity Year**

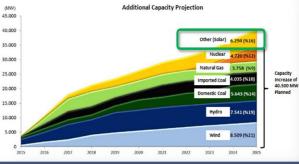


## Value Added Projects (Nuclear, Solar, Rolling Stock)





Akkuyu Nuclear Plant, Sinop Nuclear Plant. Kırklareli-İğneada (project)





#### **Installed Solar Power (MW)**

2012:0 2014:60 2016:660 2017:1.460





**43 percent** of our budget will be spent on transportation investments in 2017...

**Kadir Topbaş (Mayor of Istanbul)** 

